

taap portfolio 2025

Trusted data. Confident decisions.

welcome to brighter

Table of contents

Data refresh schedule

Tools refresh schedule

TAAP+

TAAP into benefits

Benefit & Employment Guidelines (WBEG)	16
Insured Benefits Market Practice	19
Leave Programs	22
Transportation Policies & Costs	25

TAAP into compensation

Compensation Planning (GCPR)	30
Global Pay Summary	34
Incentives Around the World	37
Salary Budget Snapshot	41

TAAP into learning

Benefit Fundamentals	45
Compensation Fundamentals	48
Global Mobility Fundamentals	51
HR Analytics Fundamentals	54
HR Policy Fundamentals	57
Job Evaluation & Leveling (IPE)	60

TAAP into workforce

Employee Engagement Survey Toolkit	64
Skills Practices	66

A TAAP+ subscription includes access to all of these and more!

03

04

06

Additional offerings on TAAP

TAAP Snapshot	70
Mercer Networks	71

Mercer TAAP

2025 Data refresh schedule



Online updates made as new data/information is available

All markets data refresh online

Salary Budget Snapshot is exclusive to participants

All dates are subject to change.

Mercer TAAP



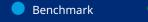
2025 TAAP+ tools refresh schedule

	Jan	Feb	Mar	Apr	Мау	Jun	Jul	Aug	Sep	Oct	Nov	Dec
Car allowance calculator		II		l				+	l	I		
Car cost		II		I				+	I	l	I	
comparator												
Engagement score benchmarking								+				
Green car policies		1 1						+				
over the years												
Hot and cold jobs		++		ŀ					ŀ			
HR country comparator					Up	dated throu	ghout the y	ear				
Labor market overview					Up	dated throu	ghout the y	ear				
Market pay benchmarking		I I		ŀ	1			ł	+ Upda	ates when n	ew data avai	lable
Market pay differentials				l				ł	+ Upda	ates when n	ew data avai	lable
Mobility cost of living trends								+				
	Benchmark	🔵 Cal	culate	Com	pare	🛑 Monito	or trends					
	All dates are subje	ct to change.										



2025 TAAP+ tools refresh schedule





Calculate

Compare



All dates are subject to change





HR intelligence for your entire total rewards team

Get actionable insights to quickly inform your daily decisions with TAAP+.

Leverage the power of Mercer data and insights in a single platform to help your HR team make informed decisions across all responsibilities. TAAP+ offers the tools and information you need for meaningful collaboration.

Thoughtfully curated with your biggest questions in mind, you'll have ...



Trusted data. Confident decisions.

TAAP+ is your partner in turning data into decisive action.



Data across the globe

Explore a treasure trove of comprehensive global data from over 130 markets! With regular updates, you'll always have the latest decision-making data at your fingertips.



Transform your data experience with our interactive tools! Easily customize your data calculations and download them in Excel, PDF, or PPT formats tailored to your unique needs.



Bite-sized insights

Say goodbye to information overload! Access bite-sized, actionable content on a wide range of HR topics—from benefits to workforce analytics making learning a breeze.



Learning made fun

Jumpstart your team's success with our dedicated learning area! Our foundational courses are designed to build knowledge and streamline the onboarding process for new team members, making learning flexible and engaging.



Stay in the know

Stay ahead of the curve with our weekly email alerts! Get timely updates on relevant legislative changes that impact your organization, ensuring you're always informed and ready to act.

Get the inside scoop

Tap into the pulse of the industry! Gain access to insights from the latest surveys on trending topics, participate in quick platform polls for instant feedback, or join our TAAP into Trends series for live survey results.



You're the boss

Take charge of your user management! Decide which areas of TAAP+ your team members can see and easily add or remove users as needed, with unlimited HR users included in most TAAP+ subscription options.



Prices for your budget

Discover pricing options that won't break the bank! Start with the free TAAP Snapshot, explore data products from just 2,000 USD, or chat with us about tailored solutions for your organization with TAAP+.

Delivering answers faster.

Meet Aida, your new TAAP teammate, powered by LenAI.



Aida's journey begins by using the Worldwide Benefits and Employment Guidelines (WBEG) product as its source of information.

Users can:



Receive direct answers on benefits in individual countries.





Compare your company benefit policy against statutory and market practices.

Example prompts:

What are the overtime laws in Hong Kong? Compare the minimum wage in France and Germany. How many days of maternity leave are provided in Canada?



Our commitment to accuracy is paramount. We're rigorously testing Aida to ensure reliable responses and address any concerns about information integrity.



TAAP into decision-making data.



Benchmarking pay data



benchmark jobs. Review statutory and supplemental

Compare your company to the

market with base salary and total

cash compensation data for up to 50

benefit details for social security, retirement, medical, death, disability and more.



Compensation drivers Learn which factors impact pay the most and how pay differs relative to the market average.

Compensation planning Everything you need to know about salary increase budgets, economic indicators and more.



Employee engagement survey toolkit Access a set of recommendations, practices, techniques and templates to use as you plan your own employee engagement survey.



Incentives & pay mix Determine the right incentive program for your company by evaluating eligibility, targets, and actual incentive data for STI, sales and LTI.



Insured benefits

Enhance your knowledge of typical market practice for a variety of insured benefits.



Leave programs

Review market practice and statutory requirements of paid and unpaid time off for a selection of core leave programs.

Ŕ

Skills practices

Review and evaluate the requirements for identifying and rewarding the desired skills that align with your business strategies.



Transportation policies & costs

Discover which types of transportation benefits companies typically offer and understand their associated costs.

©2025 Mercer LLC.

TAAP into actionable insights.

- Alert (e.g., legislative changes)
- ••• Quick Glance (e.g., infographics)
- Quick Read (e.g., articles, short reports)
- Review Data (e.g., Excel data files, data-heavy reports)
- Ç
- Indepth Read (e.g., longer reports)
- Evaluate & Measure (e.g., quizzes, diagnostics, checklists)
- Å
- Interact & Analyze (e.g., calculators, dashboards)
- Customize (e.g., Excel, PowerPoint)
- Watch & Learn (e.g., videos)
- Listen (e.g., podcasts)

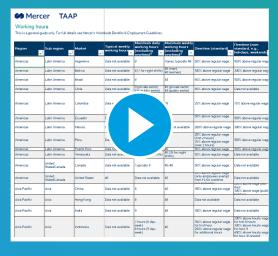
Infographic

Mercer TAAP

Exploring the evolution of family and care leave.

Foster care leave

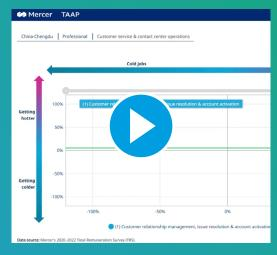
Excel data



Short report



Dashboard



TAAP into exclusive calculators and tools.

Proactively manage your perquisites offering



Car allowance calculator Calculate recommended monthly car allowances for your employees.

Perquisites and allowances market comparison

Review and compare perquisites and allowances for up to three markets at a time.

Budget for today and the future



Salary increase projections View salary increase budgets for years to come.

Total employment costs

Estimate the total costs of an employee based on the salary you are providing.

Compare pay and benefits around the world

Country comparator

points across two markets.

Review a selection of key data

Market pay differentials

Compare base salary data from

differentials for these markets.

two different markets and view the



Adjust your benefits to meet today's needs



Emerging leave scorecard

Evaluate the additional leave types offered to your employees.

Work from home allowance calculator

Calculate the potential costs to create a customized WFH allowance policy.

Market 1		Market 2	Market 3		
Region	Americas 🗸	Asia Pacific 🗸 🗸	Central & Eastern Europe		
Market	Argentina v	India 👻	Bulgaria 🗸		
Cer & transportation	Ansund three quarters of companies (73%) provide company cars or leasted of a allowance of decarses, general managers and managers. Gource: Marcer Marsh Benefits Benchmarking. 2000.)	Over half (238) of comparies offer car benefits to emologies: typically as cars to management and alone, with molecular surging by employer grads. This includes both sizes and nonsiste employees. players: Total Remuneration Survey, 2020)	Around two-thirds (65%) of companies provide the benefit, and most provides a car for both borniess and physite use. The spital benefit is a corrany-leased which or a car allowers. The median most physics for its BOX500 performance and executly income for bit BOX500 performance and executly income BOX500 (most particular and BOK1, 100 (executives). (Source: Network: Total Remuneration Survey, 2020)		
Meal allowances/subsidized eating facilities	Meal allowances are considered part of remunstation and are taxoliti. 71% of companies provide a cattered with the effect. Note renglayers provide a catteren for employees. Note: This been for segment for employees how the context of COVID-19, Only 20% of employees and the employees cattered working remotely provide a meal allowance.	It is not common for employers to provide meal allowances. If meals are provided, costs may rarey belowen IN650–INR1.300 per employee per month.	Nearly all companies provide lunch vouchers or canteen meals.		

Compensation elements			Supplemental benefits		
Select all	% of base salary	Annual amount	Select all	% of base salary	Annual amoun
Allowances	0.2 %	425	Retirement	2.5 %	6,282
STI	20.0 %	50,256	Disability	- %	
Sales incentives	27.3 %	68.599	Accidental death & disability	- %	
🗆 m	22.8 %	57.291	Medical	- %	
Cether Please specify			Life	- %	
Subtotal		50,681 AUD	Subtostal		6,282 AL
Other benefits			Mandatory employer cont	ribution	

Region	Americas		Region	Asia Pacific	
Market	Argentina		Market	India	
Annual base salary (USD)	125.334		Annual base salary (USD)	172,552	
Xifferential above or belo	w market 2	Calcula	nte Xifferential above or belo	w market 1	
Differential above or belo	w market 2	D		w market 1	

nitial cost			Ongoing cost					
Zesential compa	ny owned equipment		🙎 Replenishable off	ce supplies				
Lastop	1411.59 Monitor	148.00		Monthly	Annually		Monthly	Annually
Wireless keyboard and	43.00 Cell phone with service		Printer black ink	6.33	76.00	Clips	2.20	26.38
	connection for monitor)	39.00	Printer color ink	12.08	145.00	Past it notes	1.18	14.20
	connection for monitory	19.00	2 Paper	8.87	106.38	Z Staples	1.65	19.75
] Others	Please specify		Pens	3.75	45.01	Files or folders	10.45	125.51
			Pais	3./3	40.04	A MES OF TOTOLES	10.46	125.51
			C Others		Please spec	6	0.00	
ssential equipme	er total	UD1.641.59	Supplies total	Meeth	AUD 46.52		multy AUD	558.26

This is a small selection of tools included in a TAAP+ subscription. **Schedule a demo** to learn more.

©2025 Mercer LLC.

TAAP into bite-sized microlearnings.



Fundamentals courses



Benefit Fundamentals

Compensation Fundamentals

Ξ

Global Mobility Fundamentals

HR Analytics Fundamentals

HR Policy Fundamentals

More topics coming soon!

Learning materials

Compensation Handbook

HR Management Terms



Mobility Handbook

Efficient learning

Customized learning

Acquire knowledge quickly without dedicating long periods of time to traditional training sessions.

Our microlearning courses deliver bite-sized information that can be easily absorbed, allowing you to learn efficiently and effectively. learning today. Our microlearning courses are designed to be flexible, allowing you to focus on the topics that are most relevant to your needs.

Follow the recommended sequence

of lessons and activities, or skip to

the ones that are a priority for your

Seamless onboarding

Onboard new team members with ease.

Our microlearning courses provide foundational understanding of key HR topics, ensuring that your new hires have the knowledge they need to perform their job effectively from day one.

Flexible pace

Complete the course at your own pace.

Our microlearning courses give you the freedom to learn whenever and wherever it suits you best. No need to adhere to rigid schedules or deadlines.

©2025 Mercer LLC.

TAAP into a selection of core content modules.

Allow your team to access everything, or only the modules applicable to their role

}		L		8	*
Benefits	Compensation	HR Tech	Learning	Talent Mobility	Workforce
Benefits Strategy	Compensation Strategy	Core HCM	Benefit Fundamentals	Assignment Management	Artificial Intelligence (AI)
Health & Medical	Economic	Digital Experience Enablement	Compensation	Culture, Experience &	Attraction, Retention
Leave & Time Off	Environment	HR Service Delivery	Fundamentals	Wellbeing	& Turnover
Mental Health	Pay Equity & Transparency	Platform Services &	Global Mobility Fundamentals	Expatriate Benefits & Allowances	Diversity, Equity & Inclusion
Perquisites	Salary Increases &	Generative AI	HR Analytics	Expatriate	Engagement &
Retirement & Pensions	Budgets	Talent & Skills	Fundamentals	Compensation	Experience
	Total Rewards	Workforce Insights	HR Policy Fundamentals	International Talent Strategy	Flexible Work Arrangements
	Variable Pay & Incentives	Workforce Management	International Benefits Management	Labor Market &	Skills
			Job Evaluation &	Business Landscape Operations	Workforce Strategy & Transformation
			Leveling (IPE)*	Management	

*eIPE license required to receive access to this course.

TAAP into premium features.

Feature	Public	TAAP Snapshot	Microlearning Course	Lite data product, e.g., GCPR Lite Online	Premium data product, e.g., GCPR Premium Online	TAAP+
Content Directory		✓	✓	✓	✓	✓
Search		~	✓	~	✓	✓
□— Homepage ×— Poll		✓	✓	~	✓	✓
Past Poll Results						✓
Download PDF/ Excel data product files					~	✓
Recommended for You						✓
My Personal Space						✓
My Saved Content			✓	~	✓	✓
My Email Alerts		~	✓	~	~	✓
S My Preferences		~	✓	~	✓	✓
Assign Company Admin			✓	~	~	✓
	Free	Free	Pricing starts at 500 USD / 450 EUR	Pricing starts at 3,000 USD / 2,800 EUR	Pricing starts at 4,000 USD / 3,700 EUR	Contact us for pricing

*Data product downloads not available for single user subscription.

TAAP into **benefits**

Mercer TAAP

WBEG is a flagship product!

Worldwide Benefit & Employment **Guidelines (WBEG)**

Review statutory and supplemental benefit details for social security, retirement, medical, death, disability and more.

i)

All purchase options of WBEG are delivered in an online format that is updated throughout the year!

TAAP+ bonus

TAAP+ subscribers have exclusive access to a dashboard that allows guick and easy comparisons of perquisites and allowances across markets.



This product can help you ...

- Keep up with local legislation information regarding benefits.
- Save time by using a single point of access for data from 76 markets.

What's included?

Benefits

- Social security
- Retirement
- Death
- Disability
- Medical .
- Parental benefits & dependent care ٠
- Social benefits ٠
- Perquisites & allowances .
- Flexible benefit programs

Employment conditions

- Severance conditions & termination
- Working time
- Conditions of entry & residence rules
- Contract of employment
- Occupational health & safety
- Industrial relations

Buy Now

Demo Video

Take a closer look

Demo video of online

Economic environr	nent		
	2021	2022	2023
GDP growth	4.5%	3.3%	1.5%
Inflation	3.4%	6.9%	4.2%
Unemployment	7.4%	5.3%	5.9%

Market demographics

	Population size in thousands	Gender ratio: male	Gender ratio: female
Total population, 2021	38,068	50%	50%
Working age range population (15+), 2021	32,072	49%	51%
Economically active population (15+), 2021	20,915	53%	47%

Note: Population size is in thousands.

Statutory requirements

Retirement benefits statu	tory
Name of statutory retirement scheme	Scheme names are old age security (OAS), guaranteed income supplement (GIS), and Canada/Quebec pension plan (CPP/QPP).
Type of plan	Plans are defined benefit (DB).
Eligibility	OAS/GIS: All Canadian residents are eligible. CPP: All employed and self-employed persons in all territories and provinces, except Quebec, are eligible. QPP: All employed and self-employed persons in Quebec are eligible.
Normal retirement age	Age 65. Individuals can opt to defer their OAS pension up to five years in exchange for an increased pension. Individuals can claim CPP as early as age 60.
Pensionable earnings	OAS/GIS: Not applicable. CPP/QPP: Earnings are the annual employment earnings between the year's basic exemption (CAD3,500 per year in 2022) and the year's maximum pensionable earnings (CAD64,900 per year in 2022).
Final pensionable earnings	Not applicable.

2. Retirement benefits

Overview

Market overview

Reading this report Benefits Employment conditions

Effective date: January 1, 2022

	Prevalence	Contri	butions	Salary ceiling
		Employer (% of base salary)	Employee (% of base salary)	(local currency)
Statutory requirement	100% Canada Pension Plan (CPP) and Quebec Pension Plan (QPP).	0% to OAS/GIS; 5.70% to CPP; 6.15% to QPP.	0% to OAS/GIS; 5.70% to CPP; 6.15% to QPP.	For CPP/QPP: Ceiling of CAD64,900 (floor of CAD3,500) per year.
Supplemental provision, DB plans	Around 37% of employees are members of an RPP. Of these, the majority are DB plan members.*	Actuarial funding valuation.	May be required (about 67% of plans), generally 3%–7% of salary. Often, rates up to CPP/QPP ceiling are lower.	
Supplemental provision, DC or combination plans	Around 37% of employees are members of an RPP. Of these, over a quarter are DC plan members.	Matching employee contributions to a maximum, or a fixed contribution, or both. Employer is required to contribute at least 1% of	May be required (most plans), generally 4%–7% of salary.	

Employment conditions

1. Severance conditions & termination indemnities

Recent legislation approved and proposed

HR area	Effective date	New law	Action required
None	There is no recent legislation.		

Individual termination

Overview of individual termination and severance policy

Length of service	Period of notice	Amount paid
Varies by jurisdiction (see main section below).	Between 1 to 8 weeks.	Typically pay in lieu of notice. Additional severance for federal employees with over 12 months' service (2 days' pay for each year with minimum 5 days' pay).

Note: Severance terms vary by jurisdiction. See main section below for details.

Definition and conditions of fair and unfair termination

Worldwide Benefit & Employment Guidelines (WBEG)

WBEG is updated throughout the year.

Online subscription

	USD	EUR
Premium All markets	16,000	15,000
Premium All markets renewal	10,000	9,000
Premium Region	4,000	3,700
Premium Single market	1,500	1,400
Add single user	1,000	950
	1	
Lite All markets	12,000	11,250
Lite Region	3,000	2,800
Lite All markets Single user	8,000	7,500
Lite Region Single user	2,000	1,900

Pricing note

The **Premium Online** subscription includes access to online data for all available markets, plus the ability to download content into PDFs.

The **Lite Online** subscription includes access to online data for all available markets. It does not include PDF downloads. Both the Premium and Lite options include access for up to 5 users; additional users may be added for a fee (add single user).

A single user "Lite" option is available for those who require access for only one user. It can only be purchased via the **Mercer Shop**.

First time or one-time purchase of the Premium | All markets option is 16,000 USD; annual renewal is 10,000 USD. Regions available: Americas; Asia Pacific; Central & Eastern Europe; Middle East & Africa; and Western Europe.

The base price is USD; EUR prices may differ in the Mercer Shop due to currency changes. Price is determined at the time of purchase for all Mercer Shop orders.

Market coverage

All online subscriptions include 12 months' access to marketspecific information, including PDF downloads. The 'All markets' online option includes all available markets and access to regular legislative updates. Region online options include access to marketspecific data for all available markets within the selected region. Single market online includes access to the purchased market only.

Data refresh

Content is refreshed multiple times during a 12-month period. The online subscription provides access to the most current content available.

Mercer TAAP

Insured Benefits Market Practice

Enhance your knowledge of typical market practice for a variety of insured benefits and stay ahead of the competition.



- Assess the level of benefit coverage and limits applied to ensure market competitiveness.
- Design a benefits plan that is both competitive and cost effective by focusing on options that are common in a selected market.
- Make informed decisions about potential adjustments or enhancements to your company's benefits package.
- Evaluate the competitiveness of your company's benefits package and make strategic decisions to attract and retain top talent.



What's included?

Benefits

- Group term life insurance
- Group personal accident insurance
- Critical illness insurance
- Long-term disability insurance

Topics

- Benefits overview
- Eligibility and cost
- Level of benefit coverage
- Benefit coverage limits



Online subscribers receive two updates per year!

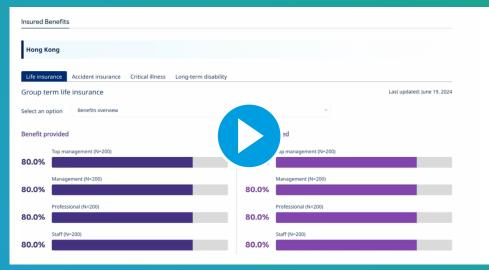
Buy Now

Demo Video

Single Market Sample

Take a closer look ...

Demo video of online



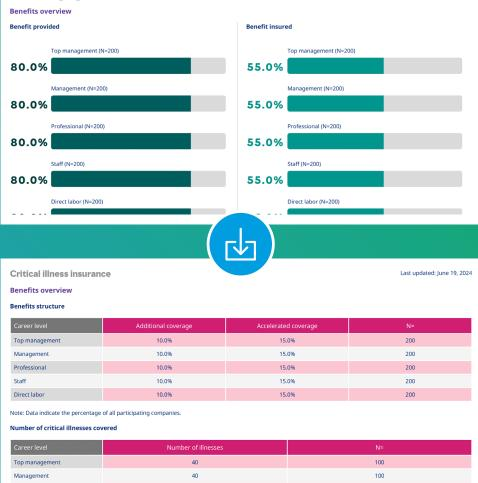
Sample of PDF download

Group term life insura Benefits overview	Last updated: June 19, 2024			
Benefits provided in this plan				
Career level	Total permanent disability	Terminal illness	Family income benefits	N=
Top management	90.0%	70.0%	35.0%	200
Management	90.0%	70.0%	35.0%	200
Professional	90.0%		35.0%	200
Staff	90.0%		35.0%	200
Direct labor	90.0%		35.0%	200

Note: Data indicate the percentage of all participating companies. More than one ______, ermitted; percentages may sum to more than 100%.

Sample of PDF download

Group personal accident insurance



40

40

Note: Single market PDFs are available for online subscribers to download. This sample is provided to demonstrate the content included in this product.

Professional

Staff

100

100

Last updated: June 19, 2024

Insured Benefits Market Practice

2025 Release: April 16, October 15

Online subscription

	USD	EUR	
Premium Asia markets	4,000	3,700	
Premium Singapore	1,200	1,100	
Add single user	1,000	950	

Pricing note

The **Premium Online** subscription includes access to online data for all available markets, plus the ability to download data into PDF and Excel downloads.

Online includes access for up to 5 users; additional users may be added for a fee (add single user).

The base price is USD; EUR prices may differ in the Mercer Shop due to currency changes. Price is determined at the time of purchase for all Mercer Shop orders.

Market coverage

Region online includes all available markets in that region. Single market online includes access to the purchased market only.

Data refresh

An online subscription includes 12 months' access to market-specific data for all available markets. Data is refreshed at least once during a 12-month period. The online subscription provides access to the most current data available.

Mercer TAAP

Leave Programs

Review market practice and statutory requirements of paid and unpaid time off for a selection of core leave programs.

This product can help you ...

- Create and manage leave programs that follow local legislation while remaining competitive within the market.
- Save time by comparing statutory requirements and typical market practices side by side.



What's included?

- Primary caregiver/maternity leave
- Secondary caregiver/paternity leave
- Other family leave, including parental leave and dependent care leave
- Annual vacation leave
- Other annual leave, including personal days and volunteer leave
- Other leave, including bereavement leave and sabbaticals





Buy Now

Demo Video



Participate in the survey to receive a free report for all available markets in which you submit data!

TAAP+ bonus

TAAP+ subscribers have exclusive access to our emerging leave policies benchmarking tool!

Take a closer look ...

Demo video of online



46% of employers provide leave above statutory requirements

Sample of PDF download (not included in Lite)

Annual vacation leave

Statutory requirements summary

Length of service	Minimum annual vacation leave
Less than 6 months	1 day for every 20 days worked
6 months to 5 years	10 days
5–10 years	15 days
10-20 years	20 days
Over 20 years	30 days

Typical employer practice

Number of annual vacation days

All employees

5

	Median days	Average days
I year of service	20	20
5 years of service	20	20

Sample of Excel download (not included in Lite)

Leave Programs | Sample

Period of service required to be eligible for leave

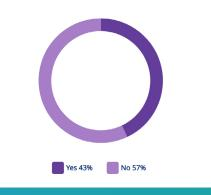
Region 🚽	Sub region 🛛 🚽	Market 🚽	Leave type 🛛 🖵	On hire 🖵	1 month 🤟 🤤
Region 1	Sub region 1	Market 1	Primary caregiver	85%	0%
Region 1	Sub region 1	Market 1	vy caregiver	84%	7%
Region 1	Sub region 1	Market 1	hare	50%	4%
Region 1	Sub region 1	Market 1		50%	4%
Region 1	Sub region 1	Market 1	V ve	85%	0%
Region 1	Sub region 1	Market 1		24%	0%
Region 2	Sub region 2	Market 2	care iver	6 ⁵ /	
Region 2	Sub region 2	Market 2	Secondary caregive		7%
Region 2	Sub region 2	Market 2	Dependent ce		4%
Region 2	Sub region 2	Market 2	Vacation	50%	4%
Region 2	Sub region 2	Market 2	Volunteer leave	85%	0%
Region 2	Sub region 2	Market 2	Sabbaticals	24%	0%
Elig	ibility	Primary ca	aregiver	Secondar	y caregiver

Other annual leave

Personal days

Companies provide personal days

Typical employer practice Number of annual personal days



	Median days	Average days	N=
Paid days	3	3	27
Unpaid days	14	16	4
Total amount of leave	14	16	25

Leave Programs

2025 Release: September 10

Online subscription

· · · · · · · · · · · · · · · · · · ·	USD	EUR	
Premium All markets	4,000	3,700	
Lite All markets	3,000	2,800	
Lite All markets Single user	2,000	1,900	
Add single user	1,000	950	

Pricing note

The **Premium Online** subscription includes access to online data for all available markets, plus the ability to download data into PDF and Excel formats.

The **Lite Online** subscription includes access to online data for all available markets. It does not include PDF or Excel downloads. Both the Premium and Lite options include access for up to 5 users; additional users may be added for a fee (add single user).

A single user "Lite" option is available for those who require access for only one user. It can only be purchased via the **Mercer Shop**.

The base price is USD; EUR prices may differ in the Mercer Shop due to currency changes. Price is determined at the time of purchase for all Mercer Shop orders.

*Amount per user per month is for illustration purposes only. Online subscriptions are invoiced annually at the listed prices and include up to 5 users. They are not available at a cost per user per month rate.

Get access for up to 5 users from as little as \$67 per user per month!*



Online version can be viewed in English, French, German, Italian, Portuguese and Spanish!

Data refresh

An online subscription includes 12 months' access to market-specific data for all available markets. Data is refreshed at least once during a 12-month period. The online subscription provides access to the most current data available.

Mercer TAAP

Transportation Policies & Costs

Discover which types of transportation benefits companies typically offer and understand their associated costs.



Premium and Lite subscription options are now available!

TAAP+ bonus

TAAP+ subscribers have exclusive access to an interactive dashboard for monitoring trends in green car policies, as well as our car allowance calculator.



This product can help you ...

- Create a new transportation benefit or review an existing policy for market competitiveness.
- Determine which types of benefits you will offer, who will be eligible and whether you will cover additional expenses.
- Develop an overall car allowance strategy that has data to support it.

Participate in the policies survey!

Participate in the Transportation Policies survey at any time or update your submission if your policy has changed.

Participate

Learn More

Buy Now

What's included?



Transportation Policies

- Transportation benefit overview
- Green policies
- Company-owned vehicle policies
- Company-leased vehicle policies
- Car allowance policies
- Other transportation benefits



Transportation Costs

- Vehicle costs
- Car allowance estimates
- Rental car estimates
- Public transportation
- Typical employer vehicle costs
- Additional information, including fees, taxes, insurance, driver information, road conditions

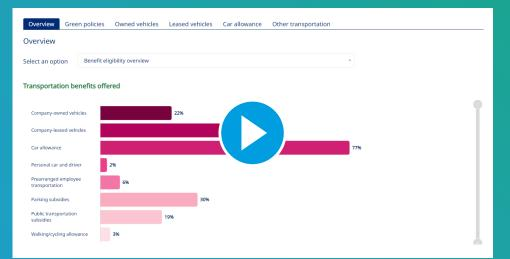
Demo Video

Demo Video

Take a closer look ...

Transportation Policies

Demo video of online



Sample of PDF download (not included in Lite)

Green policies

Steps taken toward a greener car benefit program

Action taken	Implemented	Plan to implement	No plans to implement	
Limit/reduce the number of company cars	44%	44%	44%	100
Add hybrid/electric vehicles to company car fleet		44%	44%	100
Promote the use of public transport by offering subsidies or allowances		44%	44%	100
Actively promote other transportation (e.g., car pools and bicycles)		44%	44%	100
Limit vehicle options to those with lower CO2 emissions		44%	44%	100

Transportation Costs Demo video of online

Overview Vehicle costs	Car allowance Car re	ntal Public transportation	n Employer costs Ado	ditional information Source	es
Overview Purchase price summary					1 CAD = 0.79 US 1 USD = 1.27 CA 1 EUR = 1.39 CA
	Luxury/premium	Standard/midsize	Compact/economy	Sport utility vehicle	Electric vehicle
Average price	83,061	39,562	34,746	65,546	78,558
% Tax or VAT	-	-	-	-	-
Registration	120	120	120	120	120
ease amount summary					
	Luxury/premium	Standard/midsize	compact/economy	Sport utility vehicle	Electric vehicle
Average monthly amount	1,139	541	476	899	1,077
Lease term	36 months	36 months	36 months	36 months	36 months
Average minimum down	7,351	3,491	3.075	5,801	6,952

Sample of PDF download (not included in Lite)

Vehicle co	osts		1	EUR = 1.10 USD USD = 0.91 EUR EUR = 1.00 EUR	
Manufacturer, model, class	BMV	V 540i	Aud	li Q7	
Engine size	3	.0L	3.0L		
Transmission	Auto	omatic	Automatic		
Fuel type	Petrol/	gase	Diesel		
	Local currency		Local currency	USD	
Purchase price	10,913,471		14,426,898	158,500	
	Local currency	USD	Local currency	USD	
Monthly lease amount	1,168	923	1,110	877	
Downpayment for lease	7,539	5,958	7,162	5,660	
Lease terms	36 months	36 months	36 months	36 months	

Transportation Policies & Costs

2025 Release: May 7

Online subscription			little as \$67 per user
	USD	EUR	
Premium All markets	6,000	5,500	
Lite All markets	4,000	3,700	
Lite All markets Single user	3,000	2,800	
Add single user	1,000	950	

Pricing note

The **Premium Online** subscription includes access to online data for all available markets, plus the ability to download data into PDF and Excel formats.

The **Lite Online** subscription includes access to online data for all available markets. It does not include PDF or Excel downloads. Both the Premium and Lite options include access for up to 5 users; additional users may be added for a fee (add single user).

A single user "Lite" option is available for those who require access for only one user. It can only be purchased via the **Mercer Shop**.

The base price is USD; EUR prices may differ in the Mercer Shop due to currency changes. Price is determined at the time of purchase for all Mercer Shop orders.

*Amount per user per month is for illustration purposes only. Online subscriptions are invoiced annually at the listed prices and include up to 5 users. They are not available at a cost per user per month rate.

5 users from as per month!*

Online version can be viewed in English, French, German, Italian, Portuguese and Spanish!

Data refresh

An online subscription includes 12 months' access to market-specific data for all available markets. Data is refreshed at least once during a 12-month period. The online subscription provides access to the most current data available.

TAAP into Compensation

Mercer TAAP

GCPR is a flagship product!

Global Compensation Planning (GCPR)

Everything you need to know about salary increase budgets, economic indicators, promotional increases and more. O Included in a TAAP+ subscription!

This product can help you ...

- Monitor the latest salary increase and economic data with regular updates throughout the year.
- Make salary budget planning decisions across multiple markets with just a few clicks.

What's included?

- Historical trends
- Economic indicators
- Salary practices
- Salary increase budgets
- Promotional salary increases



Online subscribers receive multiple updates per year.

TAAP+ bonus

TAAP+ subscribers have exclusive access to our salary increase projections calculator!

Buy Now Demo Video Video Video

Global Compensation Planning (GCPR)

GCPR Premium Online includes Excel and PDF downloads, and access to historic data in an interactive graph.

	March	June	September	December
Historical trends	\checkmark	\checkmark	\checkmark	\checkmark
Economic indicators	April		October	
Salary practices			\checkmark	
Salary increase budgets	\checkmark	\checkmark	\checkmark	\checkmark
Promotional increases				\checkmark

Note: GCPR Lite includes online only access to data; download options are not available. Quarterly updates are based on market availability; industry data are not available for all markets.

GCPR Premium Industry includes all of the above and more!



- Logistics
- equipment

Take a closer look ...

Demo video of online



Sample of Excel download (not included in Lite)

Global Compensation Planning (GCPR) Month | Sample

Economic Indicators

Region	Sub region	Market	Year	GDP change	GDP data status
Region 1	Sub Region 1	Market 1	2021	10.2%	Estimated
Region 1	Sub Region 1	Market 1	2022	4.0%	Estimated
Region 2	Sub Region 2	Market 1	2021	10.2%	Estimated
Region 2	Sub Region 2	Market 1	2022	4.0%	Estimated
Region 2	Sub Region 2	Market 1	2023	3.0%	Forecast
Region 2	Sub Region 2	Market 2	2021	10.2%	Actual
Region 2	Sub Region 2	Market 2	022	4.0	/ Jual
Region 2	Sub Region 2	Market 2	4025	3.0%	
Region 3	Sub Region 3	Market 1		10.2	Estin
Region 3	Sub Region 3	Market 1	2022	4.0%	Estimated
Econo	mic indicators	Salary increases	Prom	otional practices	Exchange rates

Sample of PDF download (not included in Lite)

Economic indicators

Last updated: October 30, 2024

	Gross domestic product change	Inflation rate	Unemployment rate
2023 Actual	2.9%	4.1%	3.6%
2024 Estimated	2.8%	3.0%	4.1%
2025 Forecast	2.2%	1.9%	4.4%

」(小)



Global Compensation Planning (GCPR)

2025 Releases: March 5, June 4, September 3, December 10

Online subscription		* li	little as \$67	
	USD	EUR		
Premium All markets	4,000	3,700		
Lite All markets	3,000	2,800		
Lite All markets Single user	2,000	1,900		
Premium Industry	4,500	4,200		
Add single user	1,000	950		

Pricing note

The **Premium Online** subscriptions include access to online data for all available markets, plus the ability to download data into PDF and Excel formats.

The **Lite Online** subscription includes access to online data for all available markets. It does not include PDF or Excel downloads. Both the Premium and Lite options include access for up to 5 users; additional users may be added for a fee (add single user).

A single user "Lite" option is available for those who require access for only one user. It can only be purchased via the **Mercer Shop**.

The base price is USD; EUR prices may differ in the Mercer Shop due to currency changes. Price is determined at the time of purchase for all Mercer Shop orders.

*Amount per user per month is for illustration purposes only. Online subscriptions are invoiced annually at the listed prices and include up to 5 users. They are not available at a cost per user per month rate.

Get access for up to 5 users from as little as \$67 per user per month!*



Online version can be viewed in English, French, German, Italian, Portuguese and Spanish!

Data refresh

An online subscription includes 12 months' access to market-specific data for all available markets. Data is refreshed at least four times during a 12-month period. The online subscription provides access to the most current data available.

Quarterly updates are based on market availability; industry data are not available for all markets.

Note: Due to market volatility, market practice data are not available in GCPR for Argentina and Turkiye. GCPR Premium Online subscribers have access to local spot survey reports for these markets.

Mercer TAAP

Global Pay Summary

Compare your company to the market with base salary and total cash compensation data for up to 50 benchmark jobs.



This product can help you ...

- Quickly access data for the same core jobs across different markets.
- Create levels of pay within different job families found in most organizations.

What's included?

- Annual base salary in local currency, EUR and USD
- Annual total cash compensation in local currency, EUR and USD

50 benchmark jobs organized by job family:

Administration, engineering, executive leadership, finance & accounting, human resources, information technology, legal & compliance, manufacturing, sales, supply chain

i

A Premium Online subscription includes online access to all markets and jobs, as well as downloadable Excel files!

TAAP+ bonus

TAAP+ subscribers have exclusive access to our **benchmarking** and **market differentials** calculators! Buy Now Demo Video Job Descriptions

Take a closer look ...

Demo video of online

Local currency amounts						1 USD = 1.24 1 EUR = 1.44
		Annual base salar	у	Ann	ual total cash comp	ensation
Benchmark jobs	Low	Median	High	Low	Median	High
Chief executive officer (CEO)	342,381	404,600	461,181	417,312	527,597	664,091
Chief operating officer (COO)	263,973	300	323,650	314,715	373,422	457,384
Chief financial officer (CFO)	244,790		6,918	276,371	347,250	488,541
Chief information officer (CIO)	241,155		,500	295,999	369,260	423,281
Chief human resource officer (CHRO)	218,053		2,011	262,211	294,750	351,230

	Annual base salary			Annı	ual total cash compens	ation
Benchmark jobs	Low	Median	High	Low	Median	High
Chief executive officer (CEO)	275,120	325,116	370,581	335,330	423,950	533,629
Chief operating officer (COO)	212,115	241,065	260,068	252,889	300,063	367,530
Chief financial officer (CFO)	196,701	216,958	254,659	222,077	279,032	392,566

Sample of Excel download (not included in Lite)

Global Pay Summary

Base salary and total cash compensation

Region	Sub region	Market	Job family	Sub family
Region name	Sub region name	Market name 1	vive leadership	General management
Region name	Sub region name	Market name	۱eadership	General management
Region name	Sub region name	Market name	leadership	Finance & accounting leadership
Region name	Sub region name	Market name	leadership	IT, telecom & internet leadership
Region name	Sub region name	Market name 1	uve leadership	Human resources leadership
Region name	Sub region name	Market name 1	Administration	dminis tion secta al
Region name	Sub region name	Market name 1	Adh. istratio	Imir Atr tion ser eta al
Region name	Sub region name	Market name 1	Adminis ati	Ac v listration a secreta al
Region name	Sub region name	Market name 1	Administration	Facrities management & pranning
Region name	Sub region name	Market name 1	Administration	Facilities management & planning
Sa	Salary data S		Meth	odology Worksheet

Sample of PDF download (not included in Lite)

	adersl	hip			11	dated: January 17, 3 USD = 1.00 USD EUR = 1.06 USD
	Annual base salary			Annual total cash compensation		
Benchmark jobs	Low	Median	High	Low	Median	High
Chief executive officer (CEO) (PC 57-73)	400,123	527,713	621,058	481,057	637,238	866,950
Chief operating officer (COO) (PC 56-71)	291,926	335,010	400,000	335,428	400,000	494,640
Chief financial officer (CFO) (PC 55-69)	288,420	336,142	380,364	335,263	405,541	486,289
Chief information officer (CIO) (PC 56-67)	277,357	308,454	361,943	300,140	358,723	417,707
Chief human resource officer (CHRO) (PC 56-69)	259,903	306,000	350,731	293,520	345,049	397,771



	Annual base salary	Annual total cash compensation		
Human resources EUR amounts		1 USD = 1.00 USD 1 EUR = 1.06 USD		
	Last updated: Janu			

Annual base salary			Annual total cash compensation		
Low	Median	High	Low	Median	High
108,024	118,335	128,327	112,998	125,499	139,162
83,781	90,460	98,100	85,982	93,827	102,880
44,875	47,878	51,196	45,234	48,578	52,063
119,282	129,222	140,138	126,760	139,140	153,159
66,046	71,001	77,003	67,409	73,368	79,861
	108,024 83,781 44,875 119,282	108,024 118,335 83,781 90,460 44,875 47,878 119,282 129,222	108,024 118,335 128,327 83,781 90,460 98,100 44,875 47,878 51,196 119,282 129,222 140,138	108.024 118,335 128,327 112,998 83,781 90,460 98,100 85,982 44,875 47,878 51,196 45,234 119,282 129,222 140,138 126,760	108.024 118.335 128,327 112,998 125,499 83,781 90,460 96,100 85,982 93,827 44,875 47,878 51,196 45,234 48,578 119,282 129,222 140,138 126,760 139,140

Global Pay Summary

2025 Release: January 15

Online subscription					
	USD	EUR	_		
Premium All markets	4,000	3,700			
Lite All markets	3,000	2,800			
Lite All markets Single user	2,000	1,900			
Add single user	1,000	950			

Pricing note

The **Premium Online** subscription includes access to online data for all available markets, plus the ability to download data into PDF and Excel formats.

The **Lite Online** subscription includes access to online data for all available markets. It does not include PDF or Excel downloads. Both the Premium and Lite options include access for up to 5 users; additional users may be added for a fee (add single user).

A single user "Lite" option is available for those who require access for only one user. It can only be purchased via the **Mercer Shop**.

The base price is USD; EUR prices may differ in the Mercer Shop due to currency changes. Price is determined at the time of purchase for all Mercer Shop orders.

*Amount per user per month is for illustration purposes only. Online subscriptions are invoiced annually at the listed prices and include up to 5 users. They are not available at a cost per user per month rate.

Get access for up to 5 users from as little as \$67 per user per month!*



Online version can be viewed in English, French, German, Italian, Portuguese and Spanish!

Data refresh

An online subscription includes 12 months' access to market-specific data for all available markets. Data is refreshed at least once during a 12-month period. The online subscription provides access to the most current data available.

Incentives Around the World

Determine the right incentive program for your company by evaluating eligibility, targets and actual incentive data for STI, sales and LTI.

Online subscriptions include 12 months' access!

TAAP+ bonus

TAAP+ subscribers have exclusive access to our HR country comparator dashboard!



- Identify which incentives are typically • provided in your markets of operation.
- Create a well-structured incentive program, • or improve an existing program.



What's included?

- Annual total cash paymix
- Short-term and sales incentives (eligibility, percentage receiving, actual as a percentage of base salary, target as a percentage of base salary)
- Long-term (eligibility, percentage receiving, actual as a percentage of base salary based on Black-Scholes and Accounting Cost Method)
- Long-term incentive plans (prevalence of LTI vehicles, vesting types and criteria, LTI plan structure, performance measures)

Buy Now Demo Video

Incentives Around the World



Job families included

- Administration
- Communications
- Customer service
- Engineering
- Finance & accounting
- Executive leadership/general management
- Human resources
- Information technology
- Legal & compliance
- Manufacturing
- Project management
- Quality assurance
- Sales
- Supply chain

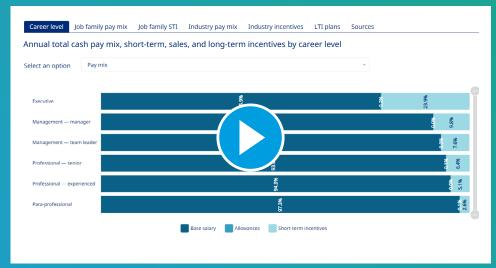


Industries included

- Banking/financial services
- Chemicals
- Consumer goods
- Energy
- Technology
- Life sciences
- Logistics
- Manufacturing
- Nonmanufacturing
- Retail & wholesale
- Services nonfinancial
- Transportation equipment

Take a closer look ...

Demo video of online



Sample of Excel download (not included in Lite)

Incentive Around the World | Sample

Annual total cash pay mix, short-term, sales, and long-term incentives by career level

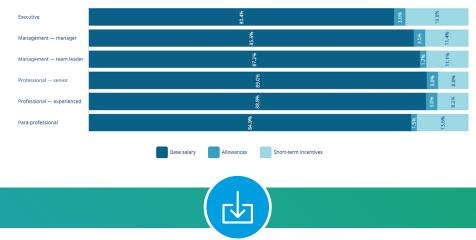
Region	Sub region	Market	Career level	Base salary	Allowances	Sh
Region name 1	Sub region 1	Market name 1	tive	50.0%	30.0%	
Region name 1	Sub region 1	Market namr	nent — manager	60.0%	25.0%	
Region name 1	Sub region 1	Market nam	nent — team leader	60.0%	25.0%	
Region name 1	Sub region 1	Market name	onal — senior	70.0%	20.0%	
Region name 1	Sub region 1	Market name 1	ssional — experienced	70.0%	20.0%	
Region name 1	Sub region 1	Market name 1	Pa -profet ional	80.0%	15.0 6	
Region name 1	Sub region 2	Market name 2	Exect	50.0	0.0 6	
Region name 1	Sub region 2	Market name 2	Ma agemer – nana ar	60.0	5.0 %	
Region name 1	Sub region 2	Market name 2	Management - team leader	60.0-	25.0-6	
Region name 1	Sub region 2	Market name 2	Professional — senior	70.0%	20.0%	
Вус	areer level	By job family and	l career level By ir	dustry and ca	reer level	

Sample of PDF download (not included in Lite)

Career level

Annual total cash pay mix, short-term, sales, and long-term incentives by career level

Pay mix



Annual total cash pay mix, short-term, sales, and long-term incentives by career level

Short-term incentives



Incentives Around the World

2025 Release: February 12

Online subscription		little a	
	USD	EUR	
Premium All markets	4,000	3,700	
Lite All markets	3,000	2,800	
Lite All markets Single user	2,000	1,900	
Add single user	1,000	950	

Pricing note

The **Premium Online** subscription includes access to online data for all available markets, plus the ability to download data into PDF and Excel formats.

The **Lite Online** subscription includes access to online data for all available markets. It does not include PDF or Excel downloads. Both the Premium and Lite options include access for up to 5 users; additional users may be added for a fee (add single user).

A single user "Lite" option is available for those who require access for only one user. It can only be purchased via the **Mercer Shop**.

The base price is USD; EUR prices may differ in the Mercer Shop due to currency changes. Price is determined at the time of purchase for all Mercer Shop orders.

*Amount per user per month is for illustration purposes only. Online subscriptions are invoiced annually at the listed prices and include up to 5 users. They are not available at a cost per user per month rate.

Get access for up to 5 users from as little as \$67 per user per month!*



Online version can be viewed in English, French, German, Italian, Portuguese and Spanish!

Data refresh

An online subscription includes 12 months' access to market-specific data for all available markets. Data is refreshed at least once during a 12-month period. The online subscription provides access to the most current data available.

Salary Budget Snapshot

This snapshot survey is conducted four times per year and provides up-to-date salary increase budget data for 100+ markets across the globe.

What's included?

Edition 1 (E1) | Participate by January 31 | Results publish late February

- Salary increase budgets for 2025
- Turnover for 2024

Edition 2 (E2) | Participate by May 2 | Results publish late May

Salary increase budgets for 2025 & 2026

Edition 3 (E3) | Participate by August 1 | Results publish late August

- Salary increase budgets for 2025 & 2026
- Mid-year turnover for 2025

Edition 4 (E4) | Participate by November 7 | Results publish early December

- Salary increase budgets for 2026
- Promotional increases

Note: After each deadline, this survey will close for approximately two weeks to refresh the questions for the next edition.



Participate to receive a free report for all available markets in which you submit data!

Participate

Learn More

Salary Budget Snapshot

	E1	E2	E3	E4
Policy framework*	\checkmark	\checkmark	\checkmark	\checkmark
Salary increase budgets for 2025	\checkmark	\checkmark	\checkmark	
Salary increase budgets for 2026		\checkmark	\checkmark	\checkmark
Turnover for 2024	\checkmark			
Mid-year turnover for 2025			\checkmark	
Promotional increases				\checkmark

*Complete in your first submission and update as needed throughout the year.

Take a closer look ...

E1

Salary increase budgets for current year

Salary increase budget overview

Total salary increase budget — median, excluding and including zeros



Merit salary increase budget — median, excluding and including zeros



E3

Salary increase budgets for next year

Salary increase budget overview

Total salary increase budget — median, excluding and including zeros



Merit salary increase budget — median, excluding and including zeros



E2

Salary increase budgets for current year

Salary increase budget overview

Total salary increase budget — median, excluding and including zeros



Merit salary increase budget — median, excluding and including zeros



E4

Promotional increases

Promotions awarded in current year

Actual percentage of employees promoted and actual average promotional salary increase awarded

	Median	Average	
Employees promoted	4.0%	7.9%	50
Promotional salary increase		4.5%	50
Forecast promotions for next year			

Forecast percentage of employees to be promoted and forecast average salary increase awarded

	Median	Average	N=
Employees promoted	11.3%	12.9%	50
Promotional salary increase	10.0%	10.0%	50

TAAP into learning

/



A microlearning course!

Benefit **Fundamentals**

Learn about different types of benefits, how they are structured and why they are integral to a competitive total rewards offering.



Access a set of videos and activities to ensure you and your team have a foundational understanding of the benefits framework.

TAAP+ bonus

TAAP+ subscribers have exclusive access to our perquisites and allowances dashboard!

This product can help you ...

- Onboard new or junior team members to ensure they understand a range of different benefits provided by most companies.
- Create a robust and inclusive benefit ٠ offering that supports a competitive total rewards package.



What's included?

- Level 1 provides an introduction to employee benefits and includes a selection of short videos and downloadable activities
- Level 2 helps provide you with an understanding of the employee benefits framework and includes a selection of short videos and downloadable activities
- Complete the assessment at the end to ensure • you're ready to apply your benefits knowledge

View the full curriculum on the next page.



Benefit Fundamentals

Course curriculum



Level 1: Lay the foundation

The lessons and activities in Level 1 will help to lay a foundation of knowledge for you to build upon when you reach Level 2 of this course.

Video: Overview of employee benefits
Video: Pension benefits
Video: Protection, disability and sickness benefits
Video: Health and medical benefits
Activity: Why provide retirement, health and medical benefits?
Video: Family-related benefits
Video: Leave-related benefits
Activity: Why are family and leave benefits important to employees?
Video: Perquisites and allowances
Activity: How are employee benefits structured?





Level 2: Apply your knowledge

The lessons and activities in Level 2 will teach you how to apply the foundational knowledge you developed in Level 1 of this course.

Video: Flexible benefits
Video: Benefits for employee work-life balance
Video: Benefits for employee well-being
Activity: What types of benefits are important for an employee's work-life balance?
Video: Benefits for an inclusive workforce
Video: Benefits for a multigenerational workforce
Activity: What are the considerations for creating inclusive benefits policies?
Video: Implementing effective benefits policies
Video: Employee eligibility and workforce composition
Activity: What are the requirements for successful benefit policies?
Video: Benefits and total rewards

Assessment: Are you ready to apply your benefits knowledge?

Benefit Fundamentals

Microlearning subscription

	USD	EUR
HR function 15 learners 3 months	4,000	3,700
HR team 5 learners 3 months	2,000	1,900
HR individual 1 learner 3 months	500	450

Pricing note

The base price is USD; EUR prices may differ in the Mercer Shop due to currency changes. Price is determined at the time of purchase for all Mercer Shop orders.

Choose the right number of learners for your company

All purchases are considered corporate/enterprise purchases; access period is based on the initial corporate purchase date.



A microlearning course!

Compensation **Fundamentals**

Learn about some of the foundational concepts and topics related to compensation.

This product can help you ...

- Onboard new or junior team members • to ensure they understand common compensation terminology and practices.
- Learn how to work with compensation data . and use your knowledge to guide analysis that will inform data based decision-making.



What's included?

- Level 1 covers the basics and includes a selection of short videos and downloadable activities
- Level 2 will teach you how to apply the foundational knowledge through a series of short videos and downloadable activities
- Complete the assessment at the end to ensure • you're ready to apply your compensation knowledge

View the full curriculum on the next page.

i

Access a set of videos and activities to ensure you and your team have a foundational knowledge of compensation.

TAAP+ bonus

TAAP+ subscribers have exclusive access to our total employment cost calculator!

Watch **Buy Now Demo Video** Lesson 1

Compensation Fundamentals

Course curriculum



Level 1: Lay the foundation

The lessons and activities in Level 1 will help to lay a foundation of knowledge for you to build upon when you reach Level 2 of this course.

Video: Compensation components Video: Common terminology Video: Variable pay Activity: What is compensation? Video: Compensation guidelines Video: Compensation structure Activity: What is a compensation structure? Video: Job evaluation Video: Compensation administration Video: Compensation strategy Activity: What is an effective compensation strategy?





Level 2: Apply your knowledge

The lessons and activities in Level 2 will teach you how to apply the foundational knowledge you developed in Level 1 of this course.

Video: Job descriptions Video: Job evaluation approaches Activity: What is job evaluation? Video: Market pricing Activity: What is market pricing? Video: Analyzing compensation data Video: Working with variable pay data Video: Managing a compensation structure Video: Pay progression Activity: What is pay progression? Video: Pay for performance

Assessment: Are you ready to apply your compensation knowledge?

Compensation Fundamentals

Microlearning subscription

	USD	EUR
HR function 15 learners 3 months	4,000	3,700
HR team 5 learners 3 months	2,000	1,900
HR individual 1 learner 3 months	500	450

Pricing note

The base price is USD; EUR prices may differ in the Mercer Shop due to currency changes. Price is determined at the time of purchase for all Mercer Shop orders.

Choose the right number of learners for your company

All purchases are considered corporate/enterprise purchases; access period is based on the initial corporate purchase date.



A microlearning course!

Global Mobility Fundamentals

Learn about key concepts for optimizing international assignment success and understand expat compensation and benefit strategies.



- Onboard new or junior team members to ensure they understand the fundamentals of global mobility and the underlying principles of expatriate compensation and benefits.
- Gain a foundational understanding of global mobility that will help you to think critically and engage in discussions related to global mobility.
- Make informed choices and develop strategies that align with your company's goals and objectives in managing global assignments, including how to optimize assignment success, improve employee satisfaction and reduce assignment failure rates.



What's included?

- Level 1 provides an introduction to global mobility and includes a selection of short videos and downloadable activities.
- Level 2 provides you with an understanding of the global mobility lifecycle and the balance sheet approach remuneration through a series of short videos and downloadable activities.
- Complete the assessment at the end to ensure you're ready to apply your global mobility knowledge.

View the full curriculum on the next page.

Ĩ

Access a set of videos and activities to ensure you and your team have a foundational knowledge of global mobility.

TAAP+ bonus

TAAP+ subscribers have exclusive access to our mobility cost of living trends calculator!

Watch **Buy Now Demo Video** Lesson 1

Global Mobility Fundamentals

Course curriculum



The lessons and activities in Level 1 will help to lay a foundation of knowledge for you to build upon when you reach Level 2 of this course.

Video: Defining global mobility
Video: Common terminology
Video: Types of international assignments
Video: Managing expatriates
Activity: What is global mobility?
Video: Expatriate benefits & allowances
Video: Expatriate compensation
Video: Managing international assignment costs
Activity: What makes an expatriate compensation and benefit strategy effective?
Video: Maximizing assignment success
Activity: What makes an international assignment successful?
Video: Expatriate support





Level 2: Apply your knowledge

The lessons and activities in Level 2 will teach you how to apply the foundational knowledge you developed in Level 1 of this course.

Video: Global assignment lifecycle
Video: Repatriation and localization
Activity: What is included in a global assignment lifecycle?
Video: The balance sheet remuneration approach
Video: Components of the balance sheet approach
Activity: What is the balance sheet approach?
Video: Balance sheet approach case study

Assessment: Are you ready to apply global mobility knowledge?

Global Mobility Fundamentals

Microlearning subscription

	USD	EUR
HR function 15 learners 3 months	4,000	3,700
HR team 5 learners 3 months	2,000	1,900
HR individual 1 learner 3 months	500	450

Pricing note

The base price is USD; EUR prices may differ in the Mercer Shop due to currency changes. Price is determined at the time of purchase for all Mercer Shop orders.

Choose the right number of learners for your company

All purchases are considered corporate/enterprise purchases; access period is based on the initial corporate purchase date.



A microlearning course!

HR Analytics Fundamentals

Learn how to utilize diverse data sets to extract insights and improve HR strategies through informed, data-driven decisions.



Access a set of videos and activities to ensure you and your team have a foundational understanding of HR analytics.

TAAP+ bonus

TAAP+ subscribers have exclusive access to our employee engagement score benchmarking tool!

This product can help you ...

- Onboard new or junior team members to ensure they understand the fundamentals of HR analytics and how they can support HR decisions.
- Learn how to use HR data analytics to improve employee engagement and organizational effectiveness.



What's included?

- Level 1 covers the basics and includes a selection of short videos and downloadable activities
- Level 2 will teach you how to apply the • foundational knowledge through a series of short videos and downloadable activities
- Complete the assessment at the end to ensure you're ready to apply your compensation knowledge

View the full curriculum on the next page.



HR Analytics Fundamentals

Course curriculum



The lessons and activities in Level 1 will help to lay a foundation of knowledge for you to build upon when you reach Level 2 of this course.

Video: Introduction to HR analytics
Video: Common terminology
Video: Ethical considerations in HR analytics
Video: Data collection
Video: Data preparation
Activity: What does HR analytics encompass?
Video: Data visualization and reporting
Video: Predictive analytics in HR
Activity: What key factors contribute to HR analytics?





Level 2: Apply your knowledge

The lessons and activities in Level 2 will teach you how to apply the foundational knowledge you developed in Level 1 of this course.

Video: Pay equity analytics Activity: Why are analytics important for pay equity? Video: Job evaluation and classification analytics Video: Compensation costs analytics Activity: What are compensation analytics? Video: Turnover, churn and retention analytics Video: Internal Labor Market (ILM) analytics Activity: How do analytics impact the workforce? Video: Talent acquisition analytics

Assessment: Are you ready to apply your HR analytics knowledge?

HR Analytics Fundamentals

Microlearning subscription

	USD	EUR
HR function 15 learners 3 months	4,000	3,700
HR team 5 learners 3 months	2,000	1,900
HR individual 1 learner 3 months	500	450

Pricing note

The base price is USD; EUR prices may differ in the Mercer Shop due to currency changes. Price is determined at the time of purchase for all Mercer Shop orders.

Choose the right number of learners for your company

All purchases are considered corporate/enterprise purchases; access period is based on the initial corporate purchase date.



A microlearning course!

HR Policy Fundamentals

Learn about a range of different types of policies, how to create a new policy and the steps to follow when updating a policy.

i)

Access a set of videos and activities to ensure you and your team have a foundational understanding of HR policies.

TAAP+ bonus

TAAP+ subscribers have exclusive access to our HR country comparator dashboard!

This product can help you ...

- Guide new team members on the importance of creating and maintaining policies.
- Learn how to write an effective policy and . the steps to follow for maintaining a policy to ensure it is relevant and up-to-date.



What's included?

- Level 1 covers the basics and includes a selection of short videos and downloadable activities
- Level 2 will teach you how to apply the foundational knowledge through a series of short videos and downloadable activities
- Complete the assessment at the end to ensure • you're ready to apply your HR policy knowledge

View the full curriculum on the next page.



HR Policy Fundamentals

Course curriculum



The lessons and activities in Level 1 will help to lay a foundation of knowledge for you to build upon when you reach Level 2 of this course.

Video: Why HR policies are important?
Video: Employee position and role
Video: Country-specific policies
Activity: Why are country-specific policies necessary?
Video: Performance and reward policies
Video: Policies for HR
Video: Labor relations
Activity: What types of policies are essential to an organization?





Level 2: Apply your knowledge

The lessons and activities in Level 2 will teach you how to apply the foundational knowledge you developed in Level 1 of this course.

Video: Writing an effective policy
Video: Policy approvals
Video: Policy communications
Activity: What is an effective policy?
Video: Maintaining policies
Activity: Why revise an existing policy?
Video: Reviewing and updating a policy
Video: Socializing policy revisions

Assessment: Are you ready to apply your HR policy knowledge?

HR Policy Fundamentals

Microlearning subscription

	USD	EUR
HR function 15 learners 3 months	4,000	3,700
HR team 5 learners 3 months	2,000	1,900
HR individual 1 learner 3 months	500	450

Pricing note

The base price is USD; EUR prices may differ in the Mercer Shop due to currency changes. Price is determined at the time of purchase for all Mercer Shop orders.

Choose the right number of learners for your company

All purchases are considered corporate/enterprise purchases; access period is based on the initial corporate purchase date.



A microlearning course!

Job Evaluation & Leveling (IPE)

Learn how to apply Mercer's International Position Evaluation (IPE) methodology to your organization's jobs and put it into practice when using Mercer's TRS data.

Access a set of videos and activities to ensure you and your team understand Mercer's IPE resources and methods.

TAAP+ bonus

TAAP+ subscribers have exclusive access to our learning spend benchmarking tool!

This product can help you ...

- Understand and apply the precise International Position Evaluation (IPE) methodology to maximize your usage of Mercer's TRS data.
- Expand your market pricing options to use a wider range of approaches — from the broad 'all functions regression line' to the more specific 'job match and position class.'

What's included?

- Level 1 covers the basics and includes a selection of short videos and downloadable activities
- Level 2 outlines how to apply the IPE methodology through a series of short videos and downloadable activities
- Complete the assessment at the end to ensure you're ready to apply IPE to your organization

View the full curriculum on the next page.

Note: Access to this microlearning course requires your company to have an eIPE license. Complete this **request form** to speak to a specialist about purchasing a license.

This course provides information on Mercer's core IPE methodology; a step-by-step overview of Mercer's IPE tool is not included.



Job Evaluation & Leveling (IPE)

Course curriculum





The lessons and activities in Level 1 will help to lay a foundation of knowledge for you to build upon when you reach Level 2 of this course.

Video: Understanding jobs
Video: Introduction to job evaluation
Video: Types of job evaluation
Activity: What is job evaluation?
Video: About Mercer's International Position Evaluation (IPE)
Activity: What is IPE?
Video: Total Remuneration Survey
Video: Market pricing
Video: The IPE methodology
Activity: How do IPE and TRS work together?



Level 2: Apply your knowledge

The lessons and activities in Level 2 will teach you how to apply the foundational knowledge you developed in Level 1 of this course.

Video: 5 factors and 12 dimensions
Activity: What are the 5 factors and 12 dimensions?
Video: The impact factor — sizing an organization
Video: The impact factor — impact & contribution
Video: The impact factor — sizing positions
Activity: What is the impact factor?
Video: The communication factor
Activity: What is the communication factor?
Video: The innovation factor
Activity: What is the innovation factor?
Video: The knowledge factor
Activity: What is the knowledge factor?
Video: The risk factor
Activity: What is the risk factor?
Video: The risk factor

Assessment: Are you ready to apply IPE to your organization's jobs?

Job Evaluation & Leveling (IPE)

Microlearning subscription

	USD	EUR
HR function 15 learners 3 months	4,000	3,700
HR team 5 learners 3 months	2,000	1,900
HR individuals 3 learners 3 months	700	685

Pricing note

The base price is USD; EUR prices may differ in the Mercer Shop due to currency changes. Price is determined at the time of purchase for all Mercer Shop orders.



Access to this microlearning course requires your company to have an eIPE license. Complete this **request form** to speak to a specialist about purchasing a license.

Choose the right number of learners for your company

All purchases are considered corporate/enterprise purchases; access period is based on the initial corporate purchase date.

TAAP into Workforce

Employee Engagement Survey Toolkit

Access a set of recommendations, practices, techniques and templates to use as you plan your first employee engagement survey or enhance previous efforts.



This toolkit includes downloadable templates for you to use.

TAAP+ bonus

TAAP+ subscribers have quick and easy access to the individual templates contained within this report!



This product can help you ...

- Learn how to gather, measure and action feedback from your employees.
- Identify issues that may be the cause of low performance and unwanted turnover.

What's included?

Toolkit

- Getting started
- Designing a questionnaire
- Conducting the survey
- Analyzing the results
- Sharing the results
- Creating an action plan

Interactive benchmarking tool 褍

- Normative data for more than 50 popular engagement survey questions
- Question library of best practices, guidance and recommended actions

Buy Now

Employee Engagement Survey Toolkit

Online subscription			Get access for up to 5 users from as little as \$67 per user per month!*
· · ·	USD	EUR	<u></u>
Premium All templates and resources	4,000	3,700	
Add single user	1,000	950	

Market coverage

This product contains globally applicable content; it is not country or market-specific.

Pricing note

The Premium Online subscription includes access to online resources, plus a selection of templates in PDF, Word and PowerPoint formats.

The base price is USD; EUR prices may differ in the Mercer Shop due to currency changes. Price is determined at the time of purchase for all Mercer Shop orders.

*Amount per user per month is for illustration purposes only. Online subscriptions are invoiced annually at the listed prices and include up to 5 users. They are not available at a cost per user per month rate.

Skills Practices

Understand how to integrate a skills-based approach into your talent strategy.

This product can help you ...

- Review and evaluate the requirements for identifying and rewarding skills.
- Compare approaches to skills practices across different markets and industries.



What's included?

- Skills alignment and strategy
- Skills foundation and mapping
- Skills at employee level
- Skill proficiencies
- Using data and technology for monitoring skills
- Skills-based programs
- Effectiveness of skills-based programs

i

An online subscription includes 12 months' access to all available data cuts!!

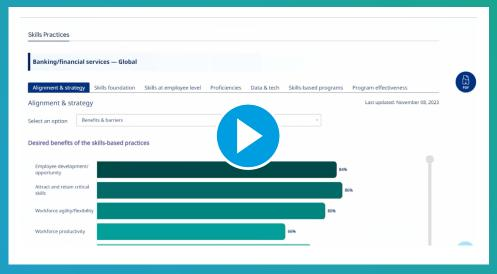
TAAP+ bonus

TAAP+ subscribers have exclusive access to our skills demand by job family tool!

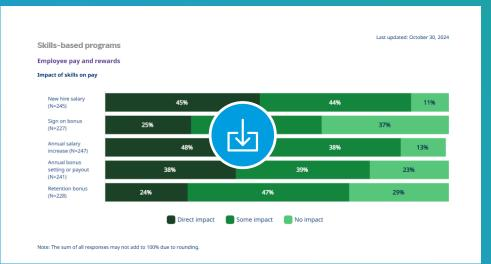
Buy Now Demo Video

Take a closer look ...

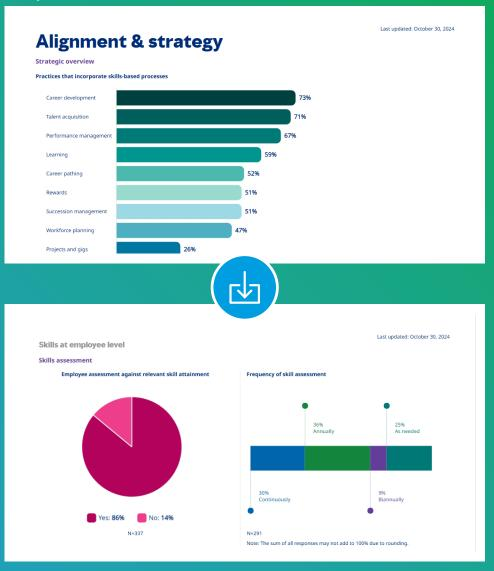
Demo video of online



Sample of PDF download (not included in Lite)



Sample of PDF download (not included in Lite)



Skills Practices

2025 Release: October 29

Online subscription

	USD	EUR
Premium All markets	4,000	3,700
Lite All markets	3,000	2,800
Lite All markets Single user	2,000	1,900
Add single user	1,000	950

Pricing note

The **Premium Online** subscription includes access to online data for all available markets, plus the ability to download data into PDFs.

The **Lite Online** subscription includes access to online data for all available markets. It does not include PDFs. Both the Premium and Lite options include access for up to 5 users; additional users may be added for a fee (add single user).

A single user "Lite" option is available for those who require access for only one user. It can only be purchased via the **Mercer Shop**.

The base price is USD; EUR prices may differ in the Mercer Shop due to currency changes. Price is determined at the time of purchase for all Mercer Shop orders.

*Amount per user per month is for illustration purposes only. Online subscriptions are invoiced annually at the listed prices and include up to 5 users. They are not available at a cost per user per month rate.

Get access for up to 5 users from as little as \$67 per user per month!*

An online subscription includes 12 months' access to market-specific data for all available markets. Data is refreshed at least once during a 12-month period. The online subscription provides access to the most current data available.

Data refresh



Additional offerings ON TAAP

©2025 Mercer LLC.

TAAP Snapshot



Supercharge your HR efficiency.

Designed to empower HR professionals, TAAP provides actionable insights to inform your daily decisions and responsibilities. With TAAP Snapshot, you can receive up to 5 free items monthly. Plus, each week we'll add a new featured item to further expose you to the world of TAAP. If you want a wider range of compensation, benefit and workforce content, check out **TAAP+**.

Register now and begin to experience the potential of TAAP. Your journey towards enhanced efficiency starts here.







Already have access to a product that is delivered in TAAP?

There is no need to register ... TAAP Snapshot is included in your subscription!

Empowering companies through greater connections.

Join a network for the opportunity to collaborate.





Canadian consumer goods HR strategy network

Join Canada's premier executive network for top HR leaders from prominent consumer goods companies to candidly and confidentially share experiences and discuss strategies for success.



European reward strategy network

Join top rewards professionals from leading global and European companies for candid, confidential conversations focused on current challenges and potential solutions related to reward strategy.



Generative AI forum

Join our exclusive forum to stay ahead of the game by connecting with peers across multiple industries and learn from subject matter experts who are the leaders in digital strategy, transformation, HR Technology, vendor selection and generative AI.

Learn More

Learn More





US executive compensation forum

Join top rewards professionals from leading companies for candid, confidential conversations focused on current challenges regarding executive rewards strategy for US leaders.



Join our exclusive forum for candid peer conversations and learning opportunities from subject matter experts who are the leaders in digital strategy, transformation, HR technology, vendor selection and generative AI.

Learn More

Learn More



Need help with what's next? We can connect you to an expert!

Request Help